


The Provox® System

Catalog 2008/2009 International







Past experience, continued innovations



At Atos Medical, we are always working with one foot in the past and one in the present, focusing on the future. We believe that our products need to be continuously tested and evaluated in order

to know what to improve and what further demands the market might have. Everything we do is based on Evidence and Experience and that is how we maintain our leading position. The past is the key to our future actions.

We also act on present issues. The recent discussions on airborne diseases have lead to the release of our newest product: Provox Micron HME. It is a Heat- and Moisture Exchanger with a bacterial and viral filter, a perfect example of proven experience combined with front-end innovation. Provox Micron HME is a one-of-a-kind product and has no predecessor.

The Provox Micron HME consists of a traditional HME with all its functions, and an electrostatic air filter that filters particles such as pollen and bacteria- or virus-bearing dust. As a part of the Provox System, Provox Micron HME is compatible with all our attachment devices, and meets the same high standard for which we are proud to be known. As always, we have tests and documentation to back that.

Tommy Hedberg

President of Atos Medical

Let's talk about life®

Contents

Provox [®] Voice Prostheses	4
- Professional Accessories	7
- User Accessories	9
Provox® HME System™ (Heat and Moisture Exchanger)	10
- Provox® Adhesives	13
Hands-free Speech	16
Tracheostoma Support	18
Educational Material	24
- Starter Kits	26
Reference list	27



Provox® Voice Prostheses

Voice prosthesis is today the standard in voice rehabilitation after total laryngectomy.

The Provox® System has been a success from the beginning and it continues to be the world-wide golden standard of indwelling prostheses.

The combination of a simple atraumatic insertion tool, a comprehensive array of patient maintenance tools, extensive educational support for both the clinician and patient plus a long list of peer reviewed clinical publications make the Provox Voice Restoration System the logical choice.

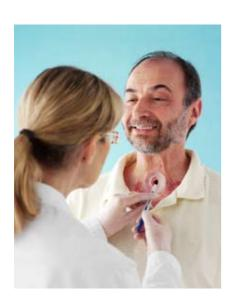
Provox®2 Voice Prosthesis

Provox2 is a low-resistance, indwelling silicone voice prosthesis that can be inserted:

- immediately after TE puncture (primary or secondary), without the need for temporary stenting. This retrograde insertion method is to be performed by a physician using the Provox Guidewire.
- as a replacement prosthesis for the Provox (1) or other voice prosthesis.
- in an anterograde manner using the single-use insertion tool. This preferred method can be performed by any trained health care professional.

Features

- low airflow resistance
- easy maintenance
- safe placement
- detectable in x-ray
- high success rate



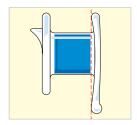
Order information	Size	REF
Provox2	4.5 mm	7216
Provox2	6 mm	7217
Provox2	8 mm	7218
Provox2	10 mm	7219
Provox2	12.5 mm	7221
Provox2	15 mm	7224
Provox2 Training Kit		7222

Sterile, for single use. Includes: 1 Provox2 Voice Prosthesis, 1 single-use insertion tool, 1 Provox Brush.

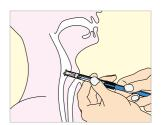
A Provox2 Training Kit is available to practice anterograde insertion.

Starter Kits, see page 26.





The slightly concave shape of the tracheal flange of the Provox2 voice prosthesis helps ensure **a proper fit** even if the fistula size changes slightly.



The **stable flanges** of the Provox2 voice prosthesis facilitate **immediate confirmation** of whether the device is correctly in place.

Provox® ActiValve®



Provox ActiValve is designed for those who experience **short device lifetime** of Provox (1) or Provox2, caused by:

- early leakage through the prosthesis due to excessive candida growth.
- inadvertent opening (and thus leakage) of the valve during swallowing or deep inhalation as the result of negative pressure building in the esophagus and/or thorax.

To help prevent excessive candida overgrowth, the valve flap and valve seat of the Provox ActiValve prosthesis are made of a **candida resistant** material. To help **prevent inadvertent opening**, the valve and valve-seat of the Provox ActiValve contain magnets which are available in three opening forces: Light, Strong and XtraStrong.

The Provox ActiValve should be considered after a patient has experienced approximately 5 consecutive short durations of use of Provox (1) or Provox2 prostheses (shorter than 4 to 8 weeks).

Provox ActiValve is NOT intended for primary or secondary insertion at the time of surgery.

Order information	Size	REF
Provox ActiValve Light	4.5 mm	7150
Provox ActiValve Light	6 mm	7151
Provox ActiValve Light	8 mm	7152
Provox ActiValve Light	10 mm	7153
Provox ActiValve Light	12.5 mm	7154
Provox ActiValve Strong	4.5 mm	7160
Provox ActiValve Strong	6 mm	7161
Provox ActiValve Strong	8 mm	7162
Provox ActiValve Strong	10 mm	7163
Provox ActiValve Strong	12.5 mm	7164

Provox ActiValve XtraStrong	4.5 mm	7165	
Provox ActiValve XtraStrong	6 mm	7166	
Provox ActiValve XtraStrong	8 mm	7167	
Provox ActiValve XtraStrong	10 mm	7168	
Provox ActiValve XtraStrong	12.5 mm	7169	
Provox ActiValve Lubricant (replacement)		7149	
Non sterile, for single use. Includes: 1 Provox ActiValve Voice Prosthesis, 1 single-use insertion tool, 2 Provox Brush, 1 Provox ActiValve Lubricant, 1 User Card			

Provox® Voice Prosthesis ("Provox 1")



The original Provox voice prosthesis is supplied with a Provox Guidewire for retrograde insertion.

Order information	Size	REF
Provox (1)	4.5 mm	7208
Provox (1)	6 mm	7200
Provox (1)	8 mm	7201
Provox (1)	10 mm	7202

Sterile, for single use.

Includes: 1 Provox Voice Prosthesis, 1 Provox Guidewire, 1 Scalpel, 1 Provox Brush.

Starter Kits, see page 26.

Professional Accessories

Provox® Trocar with Cannula

This instrument is used for making primary or secondary TE punctures. The Provox Trocar is preferred to a scalpel, because it **creates a round fistula** and the surrounding **tissue remains intact**. After the trocar is withdrawn, the Provox Guidewire is inserted through the cannula.



Order information	Quantity	REF	
Provox Trocar	1 pc	7203	
Instrument steel, non sterile, reusable, sterilizable.			

Provox® Pharynx Protector

The Provox Pharynx Protector helps **protect the pharyngeal walls** from accidental piercing during primary TE puncture. It can also reduce the risk of injury to the surgeon.

Order information	Quantity	REF	
Provox Pharynx Protector	1 pc	7210	
Instrument steel, non sterile, reusable, sterilizable.			



Provox® Guidewire

The Provox Guidewire **enables retrograde insertion** of Provox (1) and Provox2 prostheses. The tip contains a retainer slit into which the security string of the prosthesis is held. There is also a stop on the guidewire shaft to allow extraction of the old prosthesis (after the tracheal flange has been cut off). The guidewire is not intended for pulling the prosthesis into the TE-fistula; a non-toothed hemostatic forceps is recommended for this procedure.



Order information	Quantity	REF
Provox Guidewire	1 pc	7215
Sterile, for single use.		

Provox® Measure

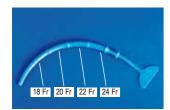


The Provox Measure is used to check the length (corresponding to **prosthesis size**) of TE fistulas. The correct prosthesis size is important to minimize the risk of complications and should always be checked when replacing a prosthesis. The single-use flanges of Provox Measure can be attached to the instrument in two different ways, facilitating measurement of fistulas made for different voice prosthesis diameters.

Note: Do not use in 16 Fr fistulas without prior dilation to at least 20 Fr!

Order information	Quantity	Size	REF
Provox Measure	1 pc	One size	7270
Provox Measure Flanges	5 pcs	One size	7271
Provox Measure instrument: non sterile, reusable, sterilizable. Comes with 5 Provox Measure Flanges. Provox Measure Flanges: non sterile, for single use.			

Provox® Dilator



The Provox Dilator is used for up sizing the diameter of a TE fistula by **stepwise dilation**

- when changing from a smaller to a larger diameter prosthesis.
- for temporary stenting of a TE- fistula; irrespective of type and diameter of the voice prosthesis used.
- in case of a shrunken fistula, i.e. after the rare event of a lost voice prosthesis.

A retention collar at the end of each section **prevents** that section **from sliding back** to the preceding thinner section.

Diameter at tip: 15 Fr (increases to 24 Fr in one device). Steps: 18, 20, 22, 24 Fr.

Order information	Quantity	Size	REF
Provox Dilator	1 pc	One size	7211
Silicone, non sterile, reusable, sterilizable.			

User Accessories

Once a Provox Voice Prosthesis is in place, it usually requires little care. However, daily cleaning may help maintain device function and prolong its lifetime.

Provox® Brush

The Provox Brush is made for cleaning the inside of the Provox voice prosthesis without removing it from the TE-fistula. Safety wings on the brush shaft help prevent accidental aspiration of the Provox Brush.

Each brush may be used for a maximum period of 1 month. Available in two lengths.



Order information	Quantity	Size	REF
Provox Brush	6 pcs	4.5-10 mm	7204
Provox Brush XL	6 pcs	12-15 mm	7225
Non sterile, reusable. For single patient use. For Provox2 in sizes 12.5 and 15 mm, use Provox Brush XL.			

Provox® Flush

The Provox Flush is a cleaning device with several attractive features.

In experimental studies, the regular use of the Provox Flush has shown a **prolongation of device lifetime** of voice prostheses, even if only used with air. The Provox Flush allows flushing fresh water (under slight pressure) through the lumen of the prosthesis and thereby helping to clean the prosthesis from debris and crusts as well as flushing away mucus from the pharynx and esophagus.



Order information	Quantity	REF
Provox Flush	1 pc	7206
Non sterile, reusable. For single pat	ient use. Can be	e boiled.

Provox® Plug

The Provox Plug is a first-aid tool for **temporarily stopping leakage** through the prosthesis. The plug is inserted into the opening of the Provox voice prosthesis with the help of the non-bristled end of a Provox Brush. The medallion end can be taped to the skin if desired. Although speech is not possible while the Provox Plug is in place, it is possible again after removal of the plug by pulling on the safety strap.



Order information	Quantity	Size	REF
Provox Plug	1 pc	One size	7205
Non sterile, reusable. For single patiel Includes one Provox Brush.	nt use.		



Provox[®] HME System[™]

(Heat and Moisture Exchanger)

A heat and moisture exchanger heats and moisturizes inhaled air and restores breathing resistance to a great extent. It retains about 60% of the humidity in the airways that would otherwise be lost by breathing through an open tracheostoma. Users experience fewer

problems with coughing and mucus production. This improves sleep – and the quality of life. Provox HME is based on a simple mechanism that is documented as safe and hygienic. Our latest addition is Provox Micron HME which combines an HME with an electrostatic filter.

Provox® HME Cassette

The Provox HME cassette is the core of Atos Medical's product line for effective pulmonary rehabilitation following a total laryngectomy. It features multiple functions.

Provox HME Cassettes are available in two versions:

- Normal, intended for all-day use.
- **HiFlow**, for lower airflow resistance, e.g. for physical activity, or when adapting to one's first HME. The Provox HME Cassette fits the Provox Adhesive base plates, the Provox LaryButtons and the Provox LaryTubes. The HiFlow version is recommended for the latter.

An HME is most effective when worn day and night. It usually takes some weeks until the pulmonary symptoms improve. During the first days of use, there may be increased mucus production.

Features

- heat and moisture exchanger (HME), with clinical proven efficiency
- facilitates manual stoma occlusion with the help of a simple lid/spring-valve mechanism, thereby improving speech as well as hygiene
- **unique side openings** that enable airtight closure of the stoma even when the HME is covered by clothing, which means that:
 - the HME can be **discreetly** hidden
 - there will be **no wet stains** on the clothing
- the most extensively clinically tested HME device world wide! *
- hygienic occlusion
- flat bottom design to prevent mucus to be trapped

Order information	Quantity	REF
Provox HME Cassette Normal	20 pcs	7240
Provox HME Cassette HiFlow	20 pcs	7241
Non sterile, for single use (max. 24 hours).		


^{*} For laryngectomized patients





NEW! Provox® Micron^{HME}





According to standards MIL - M 369546 and ASTM F2101. *test methods and results available on request.

New Product! Atos Medical proudly presents a breakthrough in airway protection: the world's first HME for laryngectomees that is combined with an effective bacterial and viral filter. Without compromising pulmonary rehabilitation and user friendliness, we have combined our HME with a very effective electrostatic filter, which filters charged particles.

Provox® Micron™ HME, addresses the risk of infection by airborne pathogens and could be valuable for laryngectomees in need of improved health safety.

The Micron HME is designed to be worn in front of the tracheostoma and the integral filter helps to filter small airborne particles, e.g. bacteria, viruses, dust and pollen. The HME part of the Micron is clinically proven to improve the airway climate. It is compatible with the Provox System, and can be attached using Provox Adhesive Baseplates, Provox LaryTube and Provox LaryButton.

Key features:

- Based on the original Provox HME cassette
 - Provides the same HME capabilities
 - Easy occlusion for voicing
 - Sideway airflow for discrete use and optimal hygiene
- Electrostatic filter material
 - Bacterial Filtration Efficiency (BFE): ≥99.8%
 - Virus Filtration Efficiency (VFE): ≥99.8%
- Oval shaped and soft outer material
- Fits all the attachment devices in the Provox System

Electrostatic filter

Electrostatic air filters are intended to filter particles, which are considered harmful for a patient. These particles can be of different types, like pollen, which can cause asthma or allergenic responses, street dust, which can bear bacteria or virus or be allergenic, water droplets, which are containing bacterias or viruses. Also single bacteria and viruses are possible.

Order information	Quantity	REF
Provox Micron HME	5 pcs	7247
Provox Micron HME	30 pcs	7248

Provox® StomVent®



Provox StomVent is an adhesive base plate with an integrated, non-replaceable **HME unit** for use after total laryngectomy. After removal, it gives users full access while cleaning the stoma. Available in two versions:

- Provox StomVent for non-voice prosthesis users
- Provox StomVent2 for voice prosthesis users.

Normal consumption: about 2-3 pcs/day.

Order information	Quantity	REF
Provox StomVent	80 pcs per box.	7258
Provox StomVent2	80 pcs per box.	7259
Non sterile, for single use (max. 24	hrs).	

Provox® Adhesives

Provox® Adhesives

OptiDerm[™] is intended for patients with sensitive skin or if the skin is not yet healed properly, e.g. after surgery and/or irradiation. OptiDerm absorbs moisture, is gentle to the skin and needs less frequent replacement. Average durability: 36 hours.

FlexiDerm™ is very flexible and has the strongest adhesive properties. It is especially suitable for patients with a deep and/or irregular stoma or those who prefer a very soft and flexible adhesive. Due to the type of glue used, any residual glue should be removed with a suitable skin cleanser. Average durability: 48 hours.

Regular is a transparent adhesive. It is less flexible and adhesive than FlexiDerm. It leaves less residual glue, is easier to handle and more comfortable to use. This adhesive is recommended for persons with a regular (normal) stoma and skin. Average durability: 24 hours.

u	






OptiDerm Round



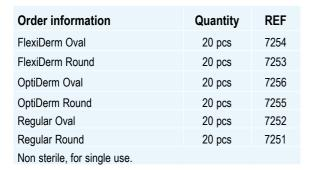
FlexiDerm Oval



FlexiDerm Round







Provox® XtraBase®

Provox XtraBase is a unique, convex self-adhering base plate designed specifically for deep and/or


The adhesive properties of the popular FlexiDerm base plate and Provox XtraBase are alike. But thanks to its special shape and controlled elasticity, Provox XtraBase helps in many cases to achieve an optimized fit and even longer durability.

This may be most beneficial in case of

- having a deep stoma
- using an automatic tracheostoma valve (Provox FreeHands HME)

Beyond that, Provox XtraBase may improve stoma attachment in many other cases where firm skin contact is desired.

Order information	Quantity	REF
Provox XtraBase	20 pcs	7265
Non sterile, for single use.		



TrachPhone®







TrachPhone is an HME that is intended for spontaneously breathing patients having either a **tracheostomy** or an endotracheal tube.

TrachPhone **contains a valve** with a spring that can easily be occluded with a finger **facilitating speech**. After releasing the finger, the valve will open automatically.

TrachPhone has also a valve for forced inspiration/expiration or suctioning, and a **built-in oxygen port**.

Connections: 15 mm female connector for ET tube or tracheostomy tube. 4 mm connector for supplemental oxygen supply, use appropriate size of oxygen tubing.

Features

- Speech valve function.
- Integrated oxygen connector.
- Light weight, only 2.9 g, minimal stress on tracheostomy or tracheal tube.
- Small and compact design.
- Integrated suction port.
- In case of coughing or blockage suction port acts as a relief valve.
- Standard 15 mm connector complies with EN 1281-1.

Order information	Quantity	REF
TrachPhone	200 pcs (4 x 50) per box	7704
Non sterile, for single use (max.	24 hrs).	









Preparing your skin

- 1. Clean the skin around the stoma.
- 2. Improve the stickiness of the base plate by pre-warming the base plate between your hands (especially for OptiDerm).
- 3. Protect the skin by applying Skin-Prep or similar agent, and let it dry.
- 4. Apply the base plate to the skin. Stretch the skin away from the stoma in order to improve the attachment evenly to wrinkled skin.
- 5. Improve performance of the stoma seal by massaging the base plate carefully and gently for approximately one minute, in order to improve skin attachment.
- 6. Wait at least 30 minutes (use manual occlusion if speaking necessary).

Accessories for tracheostoma attachment

Proper skin preparation is essential for users of automatic tracheostoma valves. Users of regular Provox HME also benefit from optimal cleaning around the tracheostoma.

Remove™

This product is used to remove medical tape and any residue left behind from the application of base plates (from silicone glue). It is recommended that Remove first be applied directly on top of a base plate where it penetrates the material (best with Provox FlexiDerm). After use, the skin is oily and has to be cleaned (water and non-oily soap or Provox Cleaning Towel) before using a new adhesive.



Order information	Quantity	REF
Remove	50 pcs	59403125
Non sterile, for single use.		

Provox® Cleaning Towel

Provox Cleaning Towels remove oil from the skin. They are alcohol-based and non-perfumed.

Order information	Quantity	REF
Provox Cleaning Towel	200 pcs	7244
(20 resealable pouches of 10). Non sterile, for single use.		



Skin-Prep™

Skin-Prep improves the stickiness of our adhesive baseplates by forming a thin protective barrier on the skin.

Order information	Quantity	REF
Skin-Prep	50 pcs	59420425
Non sterile, for single use.		



Provox® Silicone Glue

Provox Silicone Glue is a liquid glue for skin application that cures on contact with the air. Long-term use may cause skin irritation and does not work for everybody. The use of Skin-Prep before application of silicone glue is normally recommended.

Order information	Quantity	REF
Provox Silicone Glue	40 ml	7720
Bottle with brush cap, non sterile. For multiple application.		





Hands-free Speech

The Provox® FreeHands HME® combines a Heat and Moisture Exchanger (HME) with an easy-to-operate automatic tracheostoma valve that allows speaking without manual stoma closure. It has many built-in features that makes it easy to use, and it requires only minimal handling and maintenance.

The Provox FreeHands HME enables voice prosthesis users to have all benefits of an HME combined with hands-free speech.

The Provox FreeHands HME is best used with a Provox XtraBase self-adhering base plate, but it can also be attached to any other Provox Adhesive base plate or a Provox LaryTube cannula with ring (which itself is held by a base plate). All features of the Provox FreeHands HME are **designed for maximum discretion**: the small size, the transparent color and the side openings (which allow the device to be covered with clothing).

If needed, by simply rotating the Provox FreeHands HME while in place, a user can turn the automatic speech function on or off.

To match individual needs, the Provox FreeHands HME is available with three easy-to-replace membranes each with different closing resistances.

The clinician should adjust the device for the user by choosing a suitable membrane and checking the proper function of the adjustable cough-relief valve.

A dedicated cleaning container facilitates the maintenance of the reusable valve unit.

The FreeHands HME cassettes are specially made to fit the FreeHands valve unit (housing) or the HME Cap and are different from the regular HME cassettes.

Note: Do not use the FreeHands HME cassettes separately!



Starter Kits, see page 26.

Provox® HME Cap™

The Provox HME Cap is a dome-shape titanium ring that allows use of the special FreeHands HME cassettes without the Provox FreeHands HME valve unit. This can be convenient, e.g. **for night use** or if no regular Provox HME cassettes are available.

The HME Cap is snapped onto a FreeHands HME cassette and then used like a regular Provox HME cassette. Although the HME Cap lacks the benefits of a lid/spring valve mechanism and side openings (found in regular Provox HME cassettes), it does allow the stoma to be closed manually for speech.

Note: Do not use the FreeHands HME cassettes separately!

Order information	Quantity	REF
Provox HME Cap matt titanium	1 piece	7730
Reusable, non sterile.		
Provox FreeHands HME Cassette	20 pcs	7712
Non sterile, for single use only.		





Tracheostoma Support

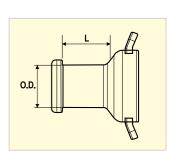
The Provox® LaryButton™ and Provox® LaryTubes™ allow the use of Provox HME Cassettes and help laryngectomees to achieve pulmonary protection and rehabilitation without having to use adhesives, for example for patients with sensitive skin.

Provox LaryTubes also allow immediate postoperative use of an HME. Both products are made of soft, flexible, yet sufficiently rigid silicone. The conical, anatomical shape helps to assure an optimal seal around the stoma.

Provox® LaryButton™







The Provox LaryButton is a short, self-retaining silicone tracheal cannula. It maintains the opening of the tracheostoma and acts as a holder for other rehabilitation devices of the Provox System including the regular HME cassettes and the Provox FreeHands HME.

The main difference between the LaryButton and LaryTube is that the LaryButton is self-retaining in the stoma. Once inserted, it remains in position, taking advantage of the tissue elasticity of the tracheal opening which helps to hold it in place and provide an airtight seal. Of course it also helps to prevent the tracheostoma from shrinking.

If needed, wings which are attached to the outer rim of the Provox LaryButton may be used to secure the button with a Provox LaryClip or Provox TubeHolder in order to avoid accidental dislodgement.

The Provox LaryButton is particularly well-suited for patients with a circumferential skin fold around the tracheostoma (so called "lip"), however other users may also benefit.

To allow for proper selection and sizing, the Provox LaryButton Sizer Kit contains sterilizable and reusable buttons of all lengths and sizes.

Key features:

- The conical shape facilitates a tight fit as it allows the Provox LaryButton to be situated close to the stoma.
- The Provox LaryButton is intended to be worn in combination with the Provox HME System with optimal fit and stability.
- The Provox LaryButton is constructed from soft silicon material and is atraumatically shaped to reduce negative side-effects such as stoma irritation and bleeding.

Order information	OD	L	REF			
Provox LaryButton 12/8	12	8	7671			
Provox LaryButton 14/8	14	8	7672			
Provox LaryButton 16/8	16	8	7673			
Provox LaryButton 18/8	18	8	7674			
Provox LaryButton 12/18	12	18	7685			
Provox LaryButton 14/18	14	18	7686			
Provox LaryButton 16/18	16	18	7687			
Provox LaryButton 18/18	18	18	7688			
Non sterile, for single patient use. Maximum device lifetime 6 months.						
Provox LaryButton Sizer Kit			7690			
Non sterile, reusable, sterilizable (Sizer Buttons and inner boxes). Outer tray can be cleaned in instrument washer.						
OD = outer diameter, L= length (in mm).						

Provox® LaryTube™



Available in three versions:

- The Fenestrated version, designed for use in combination with a voice prosthesis. Several small fenestrations are preferred over a single large one in order to prevent locking and accidental dislocation of the voice prosthesis. The Provox Brush (7204), normally used for cleaning Provox voice prostheses, is also suitable for cleaning the fenestrations of the LaryTube.
- The Standard version, made for use without voice prosthesis or when customized fenestration with the FenestrationPunch is preferred.
- The LaryTube with Ring version, to be worn with an adhesive base plate. Recommended if a cannula is only used during the night or with the Provox FreeHands HME to support the stoma seal.



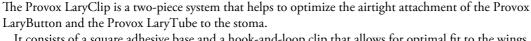




The Standard and Fenestrated LaryTube devices are secured by Provox TubeHolder or Provox LaryClip. The LaryTube with Ring is held by an adhesive base

LaryTube	Standard	ID	OD	L	REF	Fenestrated	ID	OD	L	REF	with Ring	ID	OD	L	REF
LaryTube 8/27		9.5	12.0	27	7601		-	-	-	-		-	-	-	-
LaryTube 8/36		9.5	12.0	36	7602	No.	9.5	12.0	36	7637		9.5	12.0	36	7624
LaryTube 8/55		9.5	12.0	55	7603		9.5	12.0	55	7638		9.5	12.0	55	7625
LaryTube 9/27		10.5	13.5	27	7605	0000	-	-	-	-		-	-	-	-
LaryTube 9/36		10.5	13.5	36	7606		10.5	13.5	36	7640		10.5	13.5	36	7626
LaryTube 9/55		10.5	13.5	55	7607		10.5	13.5	55	7641		10.5	13.5	55	7627
LaryTube 10/27		12.0	15.0	27	7609		-	-	-	-		-	-	-	-
LaryTube 10/36		12.0	15.0	36	7610		12.0	15.0	36	7643		12.0	15.0	36	7628
LaryTube 10/55		12.0	15.0	55	7611		12.0	15.0	55	7644		12.0	15.0	55	7629
LaryTube 12/27		13.5	17.0	27	7613		-	-	-	-		-	-	-	-
LaryTube 12/36		13.5	17.0	36	7614		13.5	17.0	36	7646		13.5	17.0	36	7630
LaryTube 12/55		13.5	17.0	55	7615		13.5	17.0	55	7647		13.5	17.0	55	7631
	Provox LaryTub Cassettes (724		ard include	es: 5 HiFl	ow	Provox LaryTube Cassettes (7241)					Provox LaryTu Cassettes (72				
ID = inner diameter, OD = outer diameter, L= length (in mm).															

Provox® LaryClip™



It consists of a square adhesive base and a hook-and-loop clip that allows for optimal fit to the wings of the Provox LaryButton and LaryTube.

When the adhesive Base is attached to the skin at both sides of the stoma and is eventually removed due to loss of its stickiness, the Clip part can be removed and re-attached as needed.

Key features:

- Increases the usability of the Provox LaryButton
- Simple touch fasten/unfasten solution
- Strong FlexiDerm adhesive properties
- May be taped to the most optimal area to the skin around the stoma
- An alternative to the use of neckbands

Order information	Quantity	REF
Provox LaryClip	1 set: 8 pcs LaryClip, 40 pcs LaryClip Base	7669
Non sterile, for single patient u	Se.	

The Provox TubeHolder has been developed exclusively for use with the Provox LaryTube and Provox LaryButton.

The integrated clip connectors allow for optimal fit to the wings of the Provox LaryTube and LaryButton, which reduces the physical stress on the soft silicone material.

Order information	Quantity	REF
Provox TubeHolder	1 pc	7668
Non sterile, reusable. For single patient us	е.	

600

Provox® TubeHolder



Provox® FenestrationPunch



The Provox Fenestration Punch is used for making small fenestrations in the LaryTube at the desired location.

Order information	Quantity	REF
Provox FenestrationPunch	1 pc	7654
Non sterile, reusable, sterilizable.		

Provox® TubeBrush



New design for easier handling and improved hygiene.

Order information	Size Ø	Quantity	REF		
Provox TubeBrush	9 mm	6 pcs	7660		
Provox TubeBrush	13 mm	6 pcs	7661		
Non sterile, reusable. For single patient use.					

StomaMeasure



The plastic StomaMeasure is a ruler that can be used to estimate the diameter of the tracheostoma.

Order information	Quantity	REF
StomaMeasure for LaryTube	1 pc	7807
Non sterile.		

Provox® ShowerAid

The Provox ShowerAid is used with Provox Adhesives (FlexiDerm or Regular). Used as a temporary replacement for a Provox HME Cassette while taking a shower.

Note: Do not use with OptiDerm!



Order information	Quantity	REF		
Provox ShowerAid	1 pc	7260		
Non sterile, for single patient use, boilable. Includes: 1 Provox FlexiDerm Oval Adhesive (7254).				

Provox® BasePlate Adaptor

The Provox BasePlate Adaptor allows the attachment of other devices with ISO 15 mm standard connectors to a Provox Adhesive base plate or Provox LaryTube cannula.

A typical example would be to attach TrachPhone, an HME with built-in oxygen port.



Order information	Quantity	REF
Provox BasePlate Adaptor	1 pc	7263
Non sterile, for single patient use.		

Provox® HME Cassette Adaptor

Enables connecting Provox HiFlow HME Cassettes to any tracheal cannula having a 15 mm ISO connector.

Order information	Quantity	REF		
Provox HME Cassette Adaptor	1 pc	7246		
Non sterile, for single patient use, boilable. Includes: 5 pcs Provox HME Cassette HiFlow (7241).				





Educational Material

At Atos Medical, we seek to increase awareness and knowledge regarding postlaryngectomy rehabilitation options. The following material we offer as a courtesy to the dedicated professional.

Provox®2 Training Kit

Essential for practicing the Provox2 insertion/replacement method ex vivo. Contains 1 Inserter Pin, 3 Loading Tubes, 1 (demo) Provox2, 8 mm, 1 Instructions for Use.



Order information	REF
Provox2 Training Kit	7222

Artificial Fistula Model

For practice and demonstration of the Provox and Provox2 insertion and replacement methods.

Order information	REF
Artificial Fistula Model	7286
Includes 1 Provox prosthesis 8 mm and 1 inserter.	



Instructional CD:s and DVD:s

Various instructional CD:s and DVD:s.

Order information	REF
A practical guide to post-laryngectomy rehabilitation – including the Provox System (CD-ROM)	ISBN 90-75575-05-X
Provox HME DVD	7969
Picture CD-ROM	7819
Olfaction CD	ISBN 90-75575-07-6
Secondary Puncture DVD (Spanish/English)	Please contact us for further information
Provox Instructional Movies (PAL)	7861
Provox Instructional Movies (NTSC)	7861-N
For Windows and Macintosh.	



"Life as a laryngectomee"

Introduction to post-laryngectomy rehabilitation. Explains the rationale behind products. Available in several languages.





Starter Kits











Order information	REF
Provox HME Starter Kit	7250
 5 of each Provox Adhesive (7251-7256 and 7265), 20 Provox HME Cassettes, Normal (7240) and 30 pcs of HiFlow (7241) 20 pcs of Remove (59403125) 1 Provox ShowerAid (7260) 	
Provox HME Let's Start sample bag	7257
 1 of each Provox Adhesives (7251-7256 and 7265) 5 of each Provox HME Cassettes (7240 and 7241) 1 unit of Provox Cleaning Towels (7244) 	
Provox FreeHands HME	7710
 1 Valve unit (housing) with a medium (blue dot) membrane 5 FreeHands HME Cassettes (7712) 2 Provox XtraBase (7265) 1 Adjustment Kit (7719) 1 Speech Valve Membrane, light (white dot) (7713) 1 Speech Valve Membrane, strong (green dot) (7715) 1 Cleaning and Storage Box (7718) 5 Skin-Prep tissues 	7710
Provox2 Starter Kit	7223
 1 of each Provox2 Voice Prostheses (7216-7219 and 7221) 1 Provox Trocar (7203) 1 Provox Pharynx Protector (7210) 1 Provox Guidewire (7215) 1 Provox Measure (7270) 1 Set of Provox Brushes – 6 pcs (7204) 1 Provox Plug (7205) 1 Provox Flush (7206) 1 Provox2 Training Kit (7222) 	. ===
Provox Starter Kit 1 of each Provox Voice Prosthesis 6, 8, 10 mm (7200, 7201, 7202) 1 Provox Trocar (7203) 1 Provox Pharynx Protector (7210) 1 Set of Provox Brushes – 6 pcs (7204) 1 Provox Plug (7205)	7220

Reference list

Provox® Voice Prostheses

New peer-reviewed publications:

Boscolo-Rizzo P, Marchiori C, Gava A, Da Mosto MC. The impact of radiotherapy and GERD on in situ lifetime of indwelling voice prostheses. Eur Arch Otorhinolaryngol 2007 November 16 [Epub ahead of print]

Schwandt LQ, Van Weissenbruch R, Van Der Mei HC, Busscher HJ, Albers FWJ. Effect of dairy products on the lifetime of Provox2 voice prosthesis in vitro and in vivo. Head &Neck 2005; 27: 471-477

Lam PK, Ho WK, Ho AC, Ng RW, Yuen AP, Wei WI. Long-term performance of indwelling tracheoesophageal speaking valves in Chinese patients undergoing laryngectomy. Archives of Otolaryngology-Head and Neck Surgery 2005 November;131(11):954-8.

Štajner-Katušić S, Horga D, Mušura M, Globlek D. Voice and Speech after total laryngctomy. Clinical Linguistics and Phonetics 2006; 20(2/3): 195-203.

Schwandt LQ, Tjong-Ayong HJ, van Weissenbruch R, der Mei HC, Albers FW. Differences in aerodynamic characteristics of new and dysfunctional Provox 2 voice prostheses in vivo. European Archives of Otorhinolaryngology 2006 June;263(6):518-23.

Kummer P, Chahoud M, Schuster M, Eysholdt U, Rosanowski F. [Prosthetic voice rehabilitation after laryngectomy: Failures and complications after previous radiation therapy.]. HNO 2006 April;54(4):315-22

Bien S, Okla S. [Analysis of complications after surgical voice and speech rehabilitation in laryngectomized patients. Problems related to implantation and change of voice prosthesis]. Otolaryngologia Polska

Terada T, Saeki N, Toh K et al. Voice rehabilitation with Provox2 voice prosthesis following total laryngectomy for laryngeal and hypopharyngeal carcinoma. Auris Nasus Larynx 2007 March;34(1):65-71.

Gonzalez Poggioli N, Gonzalez-Botas JH, Vazquez Barro JC, Novoa J, V, Martinez VJ. [Phonation fistulas today]. Acta Otorrinolaringol Esp 2007 March:58(3):110-2.

Bremke M, Werner JA, Lichtenberger G, Folz BJ. [Chronic aspiration secondary to a Staffieri fistula: Succesful therapy with Provox voice prosthesis. Laryngorhinootologie 2007

Boscolo-Rizzo P, Zanetti F, Carpené S, Da Mosto MC. Long-term results with tracheoesophageal voice prosthesis: Primary versus secondary TEP. European Archives of Otorhinolaryngology 2008 Jan; 265(1): 73-77. Padhya TA, Athavale SM, Morgan JM, McCaffrey TV. An alternative approach for secondary tracheoesophageal puncture in the difficult laryngectomy neck. The Laryngoscope 2008 Feb; 118(2): 266-269.

Soolsma J, Van Den Brekel MW, Ackerstaff AH, Malm AJ, Tan B, Hilgers FJ. Long-term results of Provox ActiValve, solving the problem of frequent Candida- and "Underpressure"-related voice prosthesis replacements The Laryngoscope 2008 Feb; 118(2): 252-257.

Ramalingam WVBS, Chikara D, Rajagopal G, Mehta AR, Sarkar S. Tracheo-esophageal puncture (TEP) for voice rehabilitation in laryngectomized patients Blom-Singer vs Provox: Our experience. Medical Journal of the Armed Forces India 2007; 63(1): 15-18.

Selected earlier publications:

 $Nagarkar\,AN,\,Gupta\,AK:\,A\,comparative\,\,analysis\,\,of\,speech\,\,in\,\,postlaryngectomised\,\,cases.\,\,Gazz\,\,Med\,\,ltal\,\,Arch\,\,Sci\,\,Med.\,\,2005:\,164/3\,\,(191-194)$

Ng RW, Lam P, Wong BY. Insertion of Provox2 voice prosthesis using the anterograde technique immediately after the secondary tracheoesophageal puncture. J Laryngol Otol. 2005 Dec;119(12):988-90.

Markowski J, Gierek T, Paluch J, Wardas P: The use of the vocal prosthesis Provox 2 for speech rehabilitation after total laryngectomy Otolaryngol Pol. 2005;59(3):373-7. [Article in Polish]

Hancock K, Houghton B, Van As-Brooks CJ, Coman W: First clinical experience with a new non-indwelling voice prosthesis (Provox NID) for voice rehabilitation after total laryngectomy. Acta Otolaryngol. 2005 Sep;125(9):981-90. Morshed K, Golabek W, Szymanski M, Olszanski W: Speech rehabilitation using Provox voice prosthesis. Otolaryngol Pol. 2005:59(2):225-8. [Article in Polish]

Demir D, Suoglu Y, Emin H, Guven M, Kiyak E: Factors that affect in situ lifetime of Provox voice prosthesis. Kulak Burun Bogaz Ihtis Derg. 2004;13(5-6):126-31. [Article in Turkish]

Ameye D, Honraet K, Loose D, Vermeersch H, Nelis H, Remon JP: Effect of a buccal bioadhesive nystatin tablet on the lifetime of a Provox silicone tracheoesophageal voice prosthesis. Acta Otolaryngol. 2005 Mar;125(3):304-6.

Kummer P, Chahoud M, Schuster M, Eysholdt U, Rosanowski F: Prosthetic voice rehabilitation after laryngectomy Failures and complications after previous radiation therapy. HNO. 2005 May 4; [Epub ahead of print] [Article in German]

Globlek D, Simunjak B, Ivkic M, Hedjever M: Speech and voice analysis after near-total laryngectomy and tracheoesophageal puncture with implantation of Provox 2 prosthesis. Logoped Phoniatr Vocol. 2004;29(2):84-6.

Trussart C, Lawson G, Remacle M: Voice prostheses: long-term follow-up retrospective study (three- to sixteen-

year follow-up of 22 patients). Rev Laryngol Otol Rhinol (Bord). 2003;124(5):299-304.

Scheuermann K, Delank KW: Perforation of the esophagus with a mediastinal abscess. HNO. 2005 Jan;53(1):66-

Makitie AA, Niemensivu R, Juvas A, Aaltonen LM, Back L, Lehtonen H: Postlaryngectomy voice restoration using a voice prosthesis: a single institution's ten-year experience. Ann Otol Rhinol Laryngol. 2003 Dec;112(12):1007-10.

Hilgers FJ, Ackerstaff AH, Balm AJ, Van den Brekel MW, Bing Tan I, Persson JO: A new problem-solving indwelling voice prosthesis, eliminating the need for frequent Candida- and "underpressure"-related replacements: Provox ActiValve. Acta Otolaryngol 2003 Oct;123(8):972-9.

Free RH, Van der Mei HC, Elving GJ, Van Weissenbruch R, Albers FW, Busscher HJ: Influence of the Provox Flush, blowing and imitated coughing on voice prosthetic biofilms in vitro. Acta Otolaryngol 2003 May;123(4):547-51. Op de Coul BMR, Hilgers FJM, Balm AJM, Tan IB, van den Hoogen FJA, van Tinteren H: A decade of post-laryngectomy vocal rehabilitation in 318 patients: A single institution's experience with consistent application of Provox* indwelling voice prostheses. Arch Otolaryngol Head Neck Surg 2000 Nov;126(11):1320-8.

BalleVH, Rindsø L, Thomsen JC. Primary speech restoration at laryngectomy by insertion of voice prosthesis – 10 years experience. Acta Otolaryngol 2000; Suppl 543:244-245.

Ahmad I, Kumar BN, Radford K, O'Connell J, Batch AJG: Surgical voice restoration following ablative surgery for laryngeal and hypopharyngeal carcinoma. J Laryng Otol, Jul 2000; 114:522-525.

Ackerstaff AH, Hilgers FJ, Meeuwis CA, van der Velden LA, van den Hoogen FJ, Marres HA, Vreeburg GC, Manni JJ: Multi-institutional assessment of the Provox®2 voice prosthesis. Arch Otolaryngol Head Neck Surg 1999 Feb;125(2):167-73.

Evidence & Experience™

Laccourreye O, Menard M, Crevier-Buchman L, Couloigner V, Brasnu D: In situ lifetime, causes for replacement, and complications of the Provox® voice prosthesis. Laryngoscope 1997 Apr;107(4):527-30.

Aust MR, McCaffrey TV: Early speech results with the Provox® [1] prosthesis after laryngectomy. Arch Otolaryngol Head Neck Surg 1997 Sep;123(9):966-8.

Hilgers FJM, Ackerstaff AH, Balm AJM, Tan IB, Aaronson NK, Persson JO. Development and clinical evaluation of a second-generation voice prosthesis (Provox®2) designed for anterograde and retrograde insertion. Acta Otolaryngol 1997: 117: 889-896.

Hilgers FJM, Balm AJM: Long-term results of vocal rehabilitation after total laryngectomy with the low-resistance, indwelling Provox® voice prosthesis. Clin. Otolaryngol.1993, 18:517-523.

Hilgers FJM, Cornelissen MW, Balm AJM. Aerodynamic characteristics of the Provox® low-resistance, indwelling voice-prosthesis. Eur Archs ORL 1993: 250: 375-378.3.

Hilgers FJM, Schouwenburg PF. A new low-resistance, self-retaining prosthesis (Provox®) for voice rehabilitation after total laryngectomy. Laryngoscope 1990; 100, 1202-1207.

Provox® HME and Provox FreeHands HME

New peer-reviewed publications:

Hamade, R., Hewlett, N., & Scanlon, E. (2006). A quantitative and qualitative evaluation of an automatic occlusion device for tracheoesophageal speech: the Provox FreeHands HME. Clin Linguist Phon., 20, 187-193.

Hilgers, F. J. & Ackerstaff, A. H. Development and evaluation of a novel tracheostoma button and fixation system (Provox LaryButton and LaryClip adhesive) to facilitate hands-free tracheoesophageal speech. Acta Otolaryngologica 2006 Dec; 126(11): 1218-1224

Zuur JK, Muller SH, Sinaasappel M. Hart GA, Van Zandwijk N, Hilgers FJ. Influence of heat and moisture exchanger respiratory load on transcutaneou oxygenation in laryngectomized individuals: a randomized cross-over study. Head & neck 2007 Dec; 29(12): 1102-1110

Zuur JK, Muller SH, De Jongh FH, Vand Der Horst MJ, Shehata M, Van Leeuwen J, Sinaasappel M, Hilgers FJ. A newly developed tool for intra-tracheal temperature and humidity assessment in laryngectomized individuals: the Airway Climate Explorer (ACE). Medical & Biological Engineering & Computing 2007 Aug; 45(8):737-745. Epub 2007 Jul 13.

Lorenz KJ, Ackerstaff AH, Hilgers FJM, Maier H. Hands-free speech after surgical voice rehabilitation with a Provox® voice prosthesis: experience with the Provox® Freehands™ HME tracheostoma valve system. European Archives of Otorhinolaryngology 2007 Feb; 264(2):151-157.

Selected earlier publications:

FJM Hilgers, AH Ackerstaff. Development and evaluation of a novel tracheostoma button and fixation system (Provox LaryButton and LaryClip adhesive) to facilitate hands free tracheoesophageal speech. Acta Otolaryngol (Stockh), in press.

Op de Coul BM, Ackerstaff AH, van As-Brooks CJ, van den Hoogen FJ, Meeuwis CA, Manni JJ, Hilgers FJ. Compliance, quality of life and quantitative voice quality aspects of hands-free speech. Acta Otolaryngol. 2005 Jun;125(6):629-37.

Zuur JK, Muller SH, de Jongh FH, van Zandwijk N, Hilgers FJ: The physiological rationale of heat and moisture exchangers in post-laryngectomy pulmonary rehabilitation: a review. Eur Arch Otorhinolaryngol. 2006 Jan;263(1):1-8. Epub 2005 Jul 7.

Tervonen H, Back L, Juvas A, Rasanen P, Makitie AA, Sintonen H, Roine RP, Vilkman E, Aaltonen LM: Automatic speaking valve in speech rehabilitation for laryngectomized patients. Eur Arch Otorhinolaryngol. 2005 Oct;262(10):816-20. Epub 2005 Mar 1

Ackerstaff AH, Fuller D, Irvin M, Maccracken E, Gaziano J, Stachowiak L: Multicenter study assessing effects of heat and moisture exchanger use on respiratory symptoms and voice quality in laryngectomized individuals. Otolaryngol Head Neck Surg. 2003 Dec;129(6):705-12

Hilgers FJ, Ackerstaff AH, Van As CJ, Balm AJ, Van den Brekel MW, Tan IB: Development and clinical assessment of a heat and moisture exchanger with a multi-magnet automatic tracheostoma valve (Provox FreeHands HME) for vocal and pulmonary rehabilitation after total laryngectomy. Acta Otolaryngol 2003 Jan;123(1):91-9

Herranz Gonzalez-Botas J, Suarez T, Garcia Carreira B, Martinez Moran A. Experience with the HME-Provox® Stomafilter in laryngectomized patients. Acta Otorrinolaringol Esp 2001 Apr;52(3):221-5 [Spanish]

van As CJ, Hilgers FJM, Koopmans-van Beinum FJ, Ackerstaff AH. The influence of stoma occlusion on aspects of alaryngeal speech. Acta Otolaryngol 1998; 118: 732-738.

Ackerstaff AH, Hilgers FJM, Balm AJM, Tan IB. Long term compliance of laryngectomized patients with a specialized pulmonary rehabilitation device, Provox® [HME] Stomafilter. Laryngoscope 1998; 108: 257-260. Hilgers FJM, Ackerstaff AH, Balm AJM, Gregor RT. A new heat and moisture exchanger with speech valve (Provox® [HME] Stomafilter). Clin Otolaryngol 1996; 21: 414-418.

Ackerstaff AH, Hilgers FJM, Aaronson NK, de Boer MF, Meeuwis CA, Knegt PPM, Spoelstra HAA, van Zandwijk N, Balm AJM. Heat and moisture exchangers as a preventative treatment option in the rehabilitation of laryngectomized patients. Clin Otolaryngol 1995; 20: 504-509

Ackerstaff AH, Hilgers FJM, Aaronson NK, Balm AJM, van Zandwijk N. Improvements in respiratory and psychosocial functioning following total laryngectomy by the use of a heat and moisture exchanger (HME). Ann Otol Rhinol Laryngol 1993; 102: 878-883.

Hilgers FJM, Aaronson NK, Ackerstaff AH, Schouwenburg PF, van Zandwijk N. The influence of a heat and moisture exchanger (HME) on the respiratory symptoms after total laryngectomy. Clin Otolaryngol 1991; 16: 152-156.

The above references represent a selection. For more information contact Atos Medical AB or your local representative.

More about the Provox System, including trouble shooting: www.provoxweb.info

More about rehabilitation of olfaction after total laryngectomy: www.hoofdhals.nki.nl/olfaction/Start.aspx

Caution:

This catalog is intended for distribution outside the U.S.A. only.

Disclaimer

Atos Medical makes no warranty, either expressed or implied, as to the lifetime of the product delivered to the purchaser hereunder, which may vary with individual use and biological conditions. Further, Atos Medical makes no warranty of merchantability or fitness of the product for any particular purpose.

Please Note:

The persons depicted in this document have agreed to be photographed for purposes of illustration only.

Trademarks:

Provox®, Provox® ActiValve®, Provox® FreeHands HME®, Provox® StomVent®, Provox® XtraBase® and Let's talk about life® are registered trademarks owned by Atos Medical AB, Sweden. Provox® Micron HME™, Provox® HME Cap™, Provox® LaryTube™, Provox® LaryClip™ and Provox® LaryButton™ are trademarks owned by Atos Medical AB, Sweden.

Remove[™] and Skin-Prep[™] are trademarks owned by Smith & Nephew Inc., U.S.A.

Sales offices:

Belgium:

Atos Medical BVBA / SPRL Koningsstraat 266 Rue Royale BE - 1210 Brussel / Bruxelles Tel: 02 / 218 55 50 Fax: 02 / 218 55 51 info.be@atosmedical.com

Germany:

Atos Medical GmbH Carl-Schuricht-Strasse 3 DE-65187 Wiesbaden Tel: (0)611-44 570 00 Fax: (0)611-44 570 23 info.de@atosmedical.com www.atosmedical.com

Hong Kong:

Atos Medical AB Room 1003, 10th Floor World-Wide House 19 Des Voeux Road Central, Hong Kong Tel: +852 3656 7780

The Netherlands: Atos Medical B.V.

Postbus 574 NL - 2700 AN Zoetermeer Tel: (0)79 593 5000 Fax: (0)79 593 5009 info.nl@atosmedical.com

Spain:

Atos Medical Spain S.L. Aragón 208-210, 3° 3° ES-08011 Barcelona, España Tel: 93 323 9196 Fax: 93 451 3695 info.es@atosmedical.com

Switzerland:

Atos Medical, Switzerland Mainaustrasse 15 CH-8008 Zürich, Schweiz Tel: 0840-480 490 Fax: 0840-480 400 info.ch@atosmedical.com

U.K.:

Platon Medical Ltd P.O. Box 2568, Eastbourne East Sussex BN21 3HZ, Tel: 01323 431 930 Fax: 01323 732 606 platonmedical@mistral.co.uk

U.S.:

Atos Medical Inc. 11390 West Theodore Trecker Way West Allis, WI 53214-1135, USA Customer Service: 1-800 217 0025 Fax: 1-414 227 9033 info.us@atosmedical.com

Head office:

Atos Medical AB P.O. Box 183, SE-242 22 Hörby, Sweden Tel: +46 (0)415 198 00 • Fax: +46 (0)415 198 98 info@atosmedical.com • www.atosmedical.com



©Atos Medical AB, REF 7974, 200801B

